### WORDWARK.IT

Using Wordmark.it to preview text with all your loaded fonts on your computer.



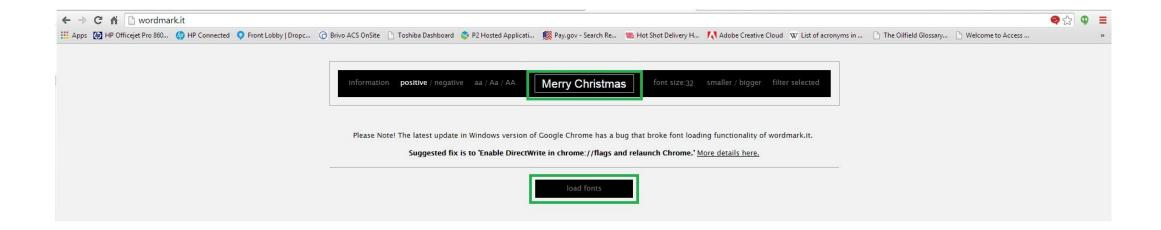
Step by step pictorial by

Lessons with Selena Using Cricut Design Space



#### GO TO WORDMARK.IT

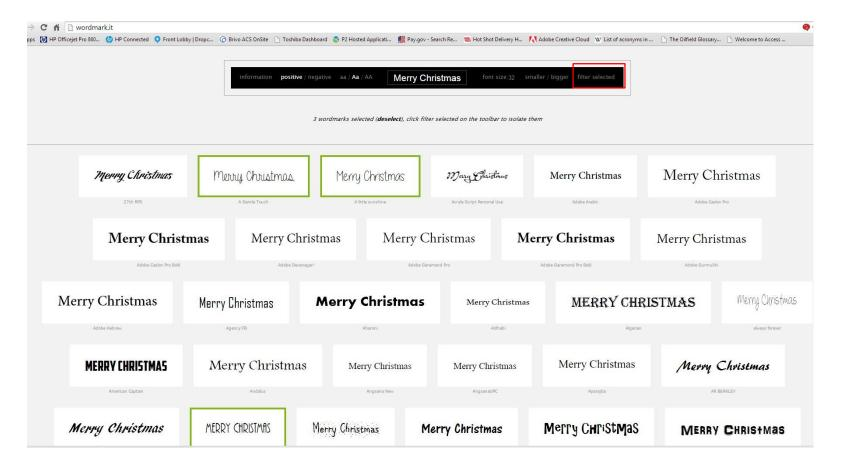
TYPE IN A WORD OR PHRASE TO PREVIEW. CLICK "LOAD FONTS"





#### PREVIEW FONTS LOADED ON YOUR PC

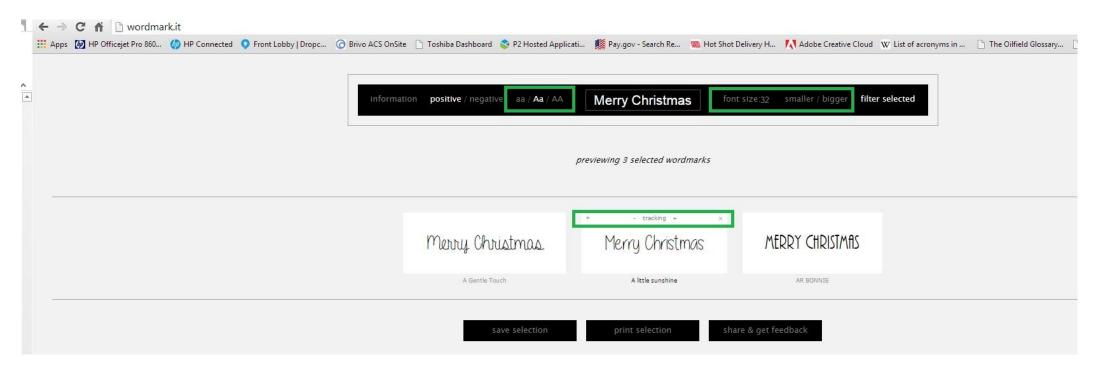
CHOOSE FONTS YOU WOULD LIKE TO COMPARE OR SAVE/PRINT OUT SO THAT YOU HAVE A LIST OF FONTS WHEN YOU GO TO DESIGN SPACE. CLICK ON "FILTER SELECTED" AT THE TOP.





## VIEW IN LOWER CASE, UPPER CASE AND THE FONT WITH DIFFERENT SPACING.

YOU CAN VIEW YOUR FONTS IN ALL LOWER CASE, ALL UPPER CASE AND LOWER AND UPPERCASE. YOU CAN CHANGE THE SIZE OF THE FONT AND EVEN CHANGE THE SPACING USING THE "TRACKING - & +" ABOVE THE FONT.



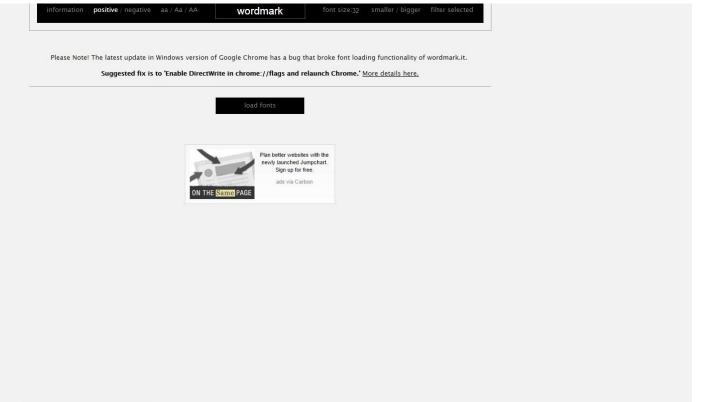


### CREATE A LOGIN TO SAVE FILTERED FONTS.

Sign in | Sign up to save your selections

YOU CAN SAVE FILTERED FONTS BY SIGNING UP. NO FEE. JUST USE YOUR EMAIL ADDRESS AND A CHOSEN PASSWORD. SIGN UP AND SIGN IN LOCATED AT THE BOTTOM FOOTER OF THE PAGE.

Tweet Pinit Like 13k

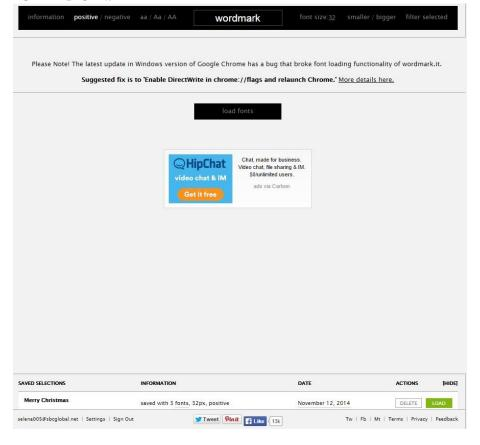


Tw | Fb | Mt | Terms | Privacy | Feedback



#### OPEN UP SAVED FILTERED FONTS.

ONCE YOU HAVE A LOGIN, YOU CAN SAVE FILTERED FONTS. THIS WAY YOU DON'T HAVE TO WRITE DOWN FONTS OR KEEP TRACK OF WHAT FONTS YOU USED OR NEEDED IN THE PAST. IT WILL KEEP YOUR RECORD. CLICK ON "LOAD".





# EASY WAY TO KEEP TRACK OF FONTS YOU'VE VIEWED AND LIKED.

CLICKING ON LOAD WILL BRING UP YOUR SAVED SEARCH OF FILTERED FONTS.

